

JURNAL TEKNIK INFORMATIKA C.I.T. MEDICOM

♀ INSTITUTE OF COMPUTER SCIENCE

♣ P-ISSN: 23378646 <> E-ISSN: 2721561X















2025

2026

History Accreditation

2018 2019 2020 2021 2022 2023 2024

<u>Garuda</u> Google Scholar

Optimization Of Determination Against K-Means Cluster Algorithm Using Elbow <u>Creation</u>

<u>Institute of Computer Science (IOCS)</u> Jurnal Teknik Informatika C.I.T Medicom Vol 14 No 1 (2022): March: Intelligent Decision Support System (IDSS) 1-9

<u>= 2022</u>

PERAMALAN JUMLAH MAHASISWA BARU DENGAN PENDEKATAN REGRESI LINIER

<u>Institute of Computer Science (IOCS)</u> ■ <u>Jurnal Teknik Informatika C.I.T Medicom Vol 14 No 1</u> (2022): March: Intelligent Decision Support System (IDSS) 10-15

<u> 2022</u> DOI: 10.35335/cit.Vol14.2022.231.pp10-15 O Accred: Sinta 4

Implementation of The Naà ve Bayes Method in the COVID-19 Self-Assessment of Cianjur Regency Government Officials

<u>Institute of Computer Science (IOCS)</u> Jurnal Teknik Informatika C.I.T Medicom Vol 14 No 1 (2022): March: Intelligent Decision Support System (IDSS) 16-26

DOI: 10.35335/cit.Vol14.2022.239.pp16-26 <u>2022</u> O Accred: Sinta 4

Implementasi Gain Ratio Pada Metode KNN Dalam Memprediksi Penjualan Sparepart Elektronik Pada Service Center Panasonic Lhokseumawe

<u>Institute of Computer Science (IOCS)</u> Jurnal Teknik Informatika C.I.T Medicom Vol 14 No 1 (2022): March: Intelligent Decision Support System (IDSS) 36-47

<u>2022</u> DOI: 10.35335/cit.Vol14.2022.242.pp36-47 O Accred: Sinta 4

Completion of Multi-Criteria Decision Making Using the Weighted Product Method on the Server Maintenance Vendor Selection System

Institute of Computer Science (IOCS) Jurnal Teknik Informatika C.I.T Medicom Vol 14 No 1 (2022): March: Intelligent Decision Support System (IDSS) 27-35

<u>Study Tentang Model Fuzzy Goal Programming Pada Pendekatan Masalah</u> <u>Perencanaan Produksi</u>

□ 2021 □ DOI: 10.35335/cit.Vol13.2021.149.pp75-81 ○ Accred : Sinta 4

<u>Dynamic Pathfinding for Non-Player Character Follower on Game</u>

Institute of Computer Science (IOCS)

□ Jurnal Teknik Informatika C.I.T Medicom Vol 13 No 2

(2021): September: Intelligent Decision Support System (IDSS) 55-63

□ 2021 □ DOI: 10.35335/cit.Vol13.2021.68,pp51-58 ○ Accred : Sinta 4

<u>Pengelompokan Harga Ponsel Pintar berdasarkan Spesifikasi menggunakan Metode</u> <u>K-Means Clustering</u>

Institute of Computer Science (IOCS) Jurnal Teknik Informatika C.I.T Medicom Vol 13 No 2 (2021): September: Intelligent Decision Support System (IDSS) 64-74

□ 2021 □ DOI: 10.35335/cit.Vol13.2021.98.pp59-68 ○ Accred : Sinta 4

<u>Application of the Knuth-Morris-Pratt Algorithm on Android-based Money</u> <u>Recognition Applications for the Blind</u>

□ 2021 □ DOI: 10.35335/cit.Vol13.2021.160.pp82-93 ○ Accred : Sinta 4

<u>Sistem Pendukung Keputusan Penerima Bantuan Pandemi Menggunakan Metode AHP</u> (<u>Analytical Hierarchy Process</u>)

Institute of Computer Science (IOCS) Jurnal Teknik Informatika C.I.T Medicom Vol 13 No 2 (2021): September: Intelligent Decision Support System (IDSS) 94-104

□ 2021 □ DOI: 10.35335/cit.Vol13.2021.177.pp94-104 ○ Accred : Sinta 4

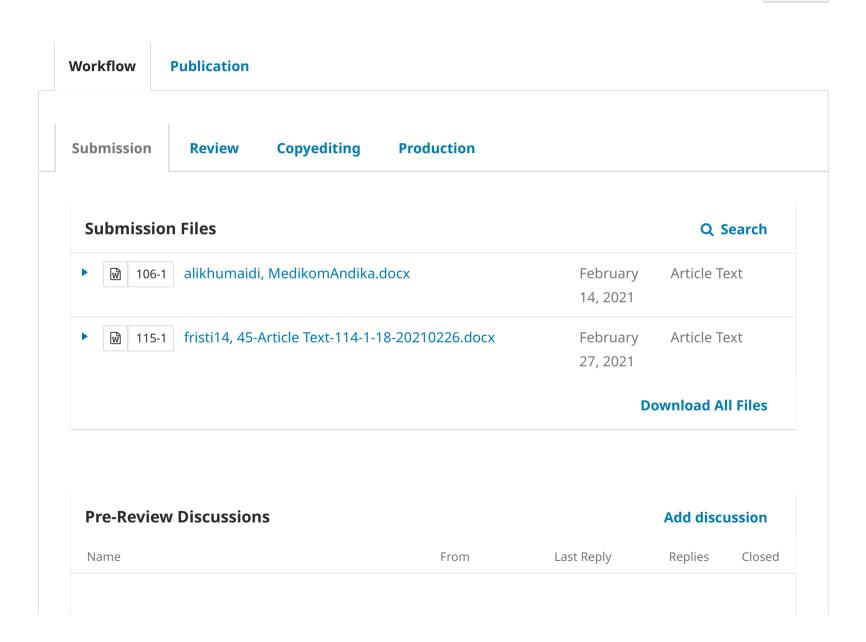
(View more ...



45 / Saputra et al. / Development of The Application for Car Audio Parts Detection Damage Using Ca...

Library

Submissions



Jurnal Teknik Informatika C.I.T Medicom	Tasks 6		English	View Site	alikhumaidi
	Comments for the Editor	alikhumaidi 2021-02-14 09:49 AM	-	0	
	1st Evaluation Format Form	jmedikom 2021-02-15 09:45 AM	alikhumaidi 2021-02-26 07:55 AM	1	
	Article Goes to Content Review	jmedikom 2021-02-27 09:45 AM	-	0	



45 / **Saputra et al.** / Development of The Application for Car Audio Parts Detection Damage Using Ca...

Library

Submissions

Submission	Review	Copyediting	Production	
Round 1	Round 2			
Round 2 S	Status on accepted.			
Notificatio	ns			
[CIT] Editor	<u>Decision</u>			2021-03-22 05:47 PM
[CIT] Editor	Docision			2021-03-22 05:48 PM

Revisions Q Search Upload File

No Files

Review Discussions Add discussion Name From Last Reply Replies Closed fristi14 Revisi Minor alikhumaidi 3 2021-03-18 2021-03-22 04:01 PM 02:53 PM **Accept Submission** jmedikom 0 2021-03-22 05:46 PM

Platform & workflow by OJS / PKP



[CIT] New notification from Jurnal Teknik Informatika C.I.T Medicom

1 message

Intitute of Computer Science (IOCS) < jurnalmedicom@iocscience.org>

Mon, Feb 15, 2021 at 4:48 PM

Reply-To: Naety <jurnalmedicom@iocscience.org>
To: Ali Khumaidi <alikhumaidi@unkris.ac.id>

You have a new notification from Jurnal Teknik Informatika C.I.T Medicom:

You have been added to a discussion titled "1st Evaluation Format Form" regarding the submission "Development of The Application for Car Audio Parts Detection Damage Using Case Based Reasoning Method and Nearest Neighbor Algorithm".

Link: https://medikom.iocspublisher.org/index.php/JTl/authorDashboard/submission/45

Naety

Jurnal Teknik Informatika C.I.T Medicom



[CIT] New notification from Jurnal Teknik Informatika C.I.T Medicom

1 message

Fristi Riandari <fristi14@gmail.com>
Reply-To: Naety <jurnalmedicom@iocscience.org>
To: Ali Khumaidi <alikhumaidi@unkris.ac.id>

Thu, Mar 18, 2021 at 11:02 PM

You have a new notification from Jurnal Teknik Informatika C.I.T Medicom:

You have been added to a discussion titled "Revisi Minor" regarding the submission "Development of The Application for Car Audio Parts Detection Damage Using Case Based Reasoning Method and Nearest Neighbor Algorithm".

Link: https://medikom.iocspublisher.org/index.php/JTI/authorDashboard/submission/45

Naety

Jurnal Teknik Informatika C.I.T Medicom



[CIT] New notification from Jurnal Teknik Informatika C.I.T Medicom

1 message

Bahtiar Imran

Sahtiarimranlombok@gmail.com>

Reply-To: Naety <jurnalmedicom@iocscience.org>

To: Ali Khumaidi <alikhumaidi@unkris.ac.id>

Mon, Mar 22, 2021 at 9:57 AM

You have a new notification from Jurnal Teknik Informatika C.I.T Medicom:

There is new activity in the discussion titled "Revisi Minor" regarding the submission "Development of The Application for Car Audio Parts Detection Damage Using Case Based Reasoning Method and Nearest Neighbor Algorithm".

Link: https://medikom.iocspublisher.org/index.php/JTI/authorDashboard/submission/45

Naety

Jurnal Teknik Informatika C.I.T Medicom



[CIT] Editor Decision

2 messages

Fristi Riandari <fristi14@gmail.com>
To: Ali Khumaidi <alikhumaidi@unkris.ac.id>

Tue, Mar 23, 2021 at 12:47 AM

Ali Khumaidi:

We have reached a decision regarding your submission to Jurnal Teknik Informatika C.I.T Medicom, "Development of The Application for Car Audio Parts Detection Damage Using Case Based Reasoning Method and Nearest Neighbor Algorithm".

Our decision is to: Accept Submission

Jurnal Teknik Informatika C.I.T Medicom

Fristi Riandari <fristi14@gmail.com>
To: Ali Khumaidi <alikhumaidi@unkris.ac.id>

Tue, Mar 23, 2021 at 12:48 AM

Ali Khumaidi:

The editing of your submission, "Development of The Application for Car Audio Parts Detection Damage Using Case Based Reasoning Method and Nearest Neighbor Algorithm," is complete. We are now sending it to production.

Submission URL: https://medikom.iocspublisher.org/index.php/JTl/authorDashboard/submission/45

[Quoted text hidden]



Published by: Institute of Computer Science (IOCS)

Jurnal Teknik Informatika C.I.T Medicom

Journal homepage: www. medikom.iocspublisher.org



Development of The Application for Car Audio Parts Detection Damage Using Case Based Reasoning Method and Nearest Neighbor Algorithm

Andika Saputra¹, Ali Khumaidi^{2*}

^{1,2}Universitas Krisnadwipayana, Jl. Raya Jatiwaringin,Pondok Gede, Jawa Barat 13077, Indonesia

Email: 1 and ika.saputra 1612@gmail.co; 2 alikhumaidi@unkris.ac.id* * corresponding author

ARTICLE INFO

Article history:

Received: Feb 14, 2021; Revised: Feb 26, 2021; Accepted: Mar 22, 2021; Available online: Mar 30, 2021.

Keywords:

Case Based Reasoning; Nearest Neighbor; Car Audio Part Detection Damage Application.

ABSTRACT

PT. Denso Ten often accepts car audio parts that are damaged due to shocks during the trip or shipper error. Broken spare parts are collected and repaired manually with skilled maintenance. The limited number of maintenance operators and the frequent transfer of experts resulted in work delays due to insufficient spare parts. In this case, it discusses the application of the nearest neighbor algorithm and the Case-Based Reasoning (CBR) method, where the nearest neighbor algorithm is able to classify the problem of symptoms and car audio damage while CBR is able to solve problems that have been classified by the nearest neighbor algorithm. CBR is a method that works well in case-based reasoning, where the results of cases that have been analyzed are obtained from cases that have happened before. The application built can be run and used by users properly according to their needs and the results have 100% accuracy of 10 data testing with research data from 2019 totaling 1,620 data.

© 2021 JTI C.I.T. All rights reserved.

1. Introduction

In 2013, Denso Group, which is the largest producer of automotive spare parts, started opening its 4th factory in Indonesia, precisely in the Cileungsi area. The company with the name Denso Ten Mfg Indonesia produces car audio products including EPS (Electric Power Steering), EFI (Electronic Fuel Injection) and CD Tuner which are excellent for customers, including HPM, Suzuki, Mitsubishi, ADM, Toyota and others. In one day PT Denso Ten Mfg Indonesia is able to produce 500 units. Meanwhile, the actual damaged parts produced from the production reach 15 to 35 pieces per day.

In the manufacturing process, Denso Ten prioritizes quality from the machine to the raw materials used. This part is what Denso uses as raw material. Ten means imported products from various countries. In the process of supplying raw materials, Denso Ten received them in a damaged state. This can be caused by shocks during the trip or mistakes made by the sender. Damaged parts are collected and repaired by maintenance manually before being used again in the production area.

The maintenance division of PT Denso Ten said that the maintenance operators, which are only 5 people, often face difficulties in parts damage due to lack of adequate systems. The checking process until data processing is done manually. In fact, this situation is complicated by the frequent maintenance of the maintenance department changing new maintenance operators because the rate of employee resignation at PT Denso Ten is almost 75% each year. So that the maintenance team has to do training for new operators every time it changes.



Based on previous research conducted by Khumaidi (2016) to determine the location of the franchise using the Combination of Nearest Neighbor Algorithm and Case Based Reasoning (CBR) which produces an accuracy rate of up to 95% [1] and Salamun's research (2017) on an expert system on sexual behavior deviations using Nearest Neighbor and CBR can help psychologists find and analyze existing cases and provide advice [2]. Adib's research (2020) uses CBR and Nearest Neighbor to diagnose ginger plant diseases [3]. These studies with CBR and Nearest Neighbor have been good at solving problems. However, this research will try to take a different approach by entering new cases containing signs of damage to be detected into the system, then the indexing system is processed using the backpropagation method to obtain a new case index[4] [5]. After the index is obtained, the system then calculates the equation value between the new case and the previous base case. Where the Nearest Neighbor algorithm serves to classify existing problems and CBR serves as a tool to solve problems that have been classified with the Nearest Neighbor algorithm.

2. Research Method

3.1. Data

The research was conducted using data from PT Denso Ten Mfg Indonesia Summary Part NG in 2019 with a total of 1,620 data in building a system database. The data displays the Part Name, Part Number, the damage that occurred, the name of the maintenance that handled it, and so on. The following is a summary of the sample data on 7/1/2019 as a reference for research material and the system development process can be seen in table 1.

Table 1Summary Damage Form

Date	P/No	P/Name	Damage Name	Damage Qty	Maintenance Name	Damage Variance
7/1/19	225834- 0360A700	Heatsink	Equipment Problem	4	Roni S	Scratch
7/1/19	225834- 0380A700	IC Power	Equipment Problem	5	Ahmad F	Broken
7/1/19	225834- 0380A700	IC Flash Programing	Equipment Problem	2	Yunas A	Broken
7/1/19	225834- 0390A700	Display Unit	Equipment Problem	1	Dedi I	Solder Bold
7/1/19	225834- 04000700	Bluetooth	Equipment Problem	2	Roni S	Bending
7/1/19	225834- 03000700	IC Audio	Equipment Problem	1	Akhmad F	Bending

Following an explanation of the description in choosing symptoms of damage, the authors classify the types of damage to the car audio section based on the symptoms experienced. Based on data obtained from direct interviews with 4 people in the maintenance section of the car audio section of PT. Denso Ten Manufacturing Indonesia in April 2020.

Table 2
Faults Symptoms and Solution

No	Damage	Symptom	Solution
1	IC Power	- totally dead - The display does not appear	Repair (Manual soldering, replace part)
2	IC Flash Programing	totally deadBlinking on display unit	Repair (Manual soldering, replace part)
3	Audio IC	- Loud beep - No beep sound appears	Repair (Manual soldering, replace part)
4	Display Unit	 Black dots appear on the display A black line appears on the display unit 	Repair (Manual soldering, replace part)

No	Damage	Symptom	Solution
5	Bloetooth	- Product cannot be paired	Repair (Manual soldering,
		- Bluetooth not detected	replace part)

From the table 2 will be in the form of 3 tables, namely a table of symptoms and a table of cases in order to make it easier to analyze the problem of damage to car audio parts. The following table will be created:

1) Table of Damage

Below will be in the form of a table regarding damage by providing a code for each fault.

Table 3

Damage identification				
Damage Code	Damage Name			
K1	IC Power			
K2	IC FLASH PROGRAMING			
К3	Audio IC			
K4	DISPLAY UNIT			
K5	Всиетоотн Всиетоотн			

Table description: K is the damage code and 1 is the sequence of damage, so K1 means damage in the first order.

2) Symptom Table

Below will be in the form of a table regarding Symptoms by providing a code for each symptom of damage.

Table 4 Identification of symptoms of damage

	Tachemeation of symptoms of admage		
Symptom Code	Symptom Name		
G1	Totally dead		
G2	Blinking on the display unit		
G3	A loud sound		
G4	There is no beep sound		
G5	No display appears on the display unit		
G6	Black lines appear on the display unit		
G7	Black dots appear on the display unit		
G8	Product cannot pair		
G9	Bluetooth is not detected		

Table description: G is the symptom code and 1 is the sequence of symptoms starting from the smallest value, namely 1, so G1 means the symptom in the first order.

3) Damage and Symptom Matrix

From the table data between the damage and symptoms table, a matrix table can be made to determine the similarity of symptoms experienced, which is presented in the table 5.

Table 5Damage and symptoms matrix

Damage	Damage and Symptoms matrix				
FAULT CODE		Sym	ртом (CODE	
FAULT CODE	K1	K2	КЗ	K4	K5
G1					
G2					
G3			$\sqrt{}$		
G4					
G5					
G6				$\sqrt{}$	
G7					
G8					
G9					$\sqrt{}$

From the data matrix above, it can be seen that to look for cases of the same symptoms, there are damage cases with code K1 with a total of 2 cases, K2 with a total of 2 cases, K4 with a total of 3 cases. From the symptom and damage data, it can be used as a new case or can be symbolized by X (X is a new symptom or new case).

3.2. Usecase Diagram

Use Case Diagrams describe the expected functionality of a system. What is emphasized is "what" the system does, and not "how". Use Case diagrams also describe the pattern of system behavior, the sequence of transactions that are related and carried out by one actor[11]. Figure 2 is a Usecase Diagram for consultation handling damage diagnosis.

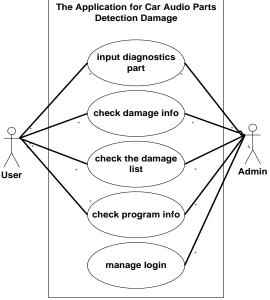


Fig 2. Usecase diagram

3.3. Database Design

In designing a database on this system[12], there are several tables that will be stored in a database. The tables are tabel, tmp_gejala, gejala, tmp_analisa, relasi, login, tmp_kerusakan, kerusakan, analisa_hasil.

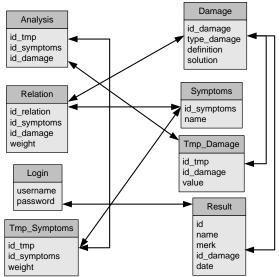


Fig. 3. Database Design

3. Result

4.1. Retrieve Process

Retrieve process is a process of finding the similarities between new and old cases. The search for similarities between new and old cases is done by matching the symptoms entered by the user with the symptoms in the knowledge base[13]. The detection process is carried out by entering new cases (target cases) which contain signs of damage to be detected into the system, then the indexing system processes using the backpropagation method to obtain the index of the new cases. After the index is obtained, the system then calculates the value of the equation between the new case and the base case before it.

1) Calculation of cases in retrieving process

The first step in calculating the case in the retrieving process is as follows:

a) Determine the weight value

In handling the problem of damage to the car audio part, it is necessary to determine the identification of symptoms in each problem or problem encountered, there are several levels of problems encountered in each case, the first is severe symptoms, namely the problem level is high, the second is moderate symptoms, namely the level of problems in the case. experience is relatively high, and the third is the usual symptom, namely the level of problem in the case experienced is low. For the determination of the weight value, it is determined based on the level of importance or urgency of handling on a scale of 1 to 5 (1 = ordinary, 5 = weight). so that a relative scale is found that is 3 which is then called (moderate). So it can be concluded in table form regarding the parameter weight assessment (w) as follows:

Table 6
Parameter weight

1 ai ailiete	weight
PARAMETER WEIGHT	SYMPTOM LEVEL (W)
SEVERE SYMPTOMS	5
Moderate Symptoms	3
USUAL SYMPTOMS	1

b) Score the weight for each symptom

The weight value for each symptom describes the weight value of each symptom, where the value is obtained from a direct interview with Maintenance[14]. The following is a table of the weighting values for each symptom.

Table 7Weight values for each symptom

SYMPTOM CODE	SYMPTOM NAME	WEIGHT VALUE
G1	Totally dead	5
G2	Blinking on the display unit	1
G3	A loud sound	3
G4	There is no beep sound	1
G5	No display appears on the display unit	5
G6	Black lines appear on the display unit	1
G7	Black dots appear on the display unit	1
G8	Product cannot pair	3
G9	Bluetooth is not detected	3

c) Determine the value of Similarity (s)

To determine the similarity value, it is determined based on the level of similarity in the previous case, the higher the similarity case, the higher the value and the lower the similarity value, the smaller the similarity value [15], in the case of diagnosing damage to the car audio part, the similarity value is 0 and 1 (0). = There is no similarity to the previous case, 1 = there is similarity or the previous case experienced by the next case.

Table Q

i able o	
Similarity Of Symptom Attribute V	/alues

Symptom	Symptom	Similarity
Totally dead	Totally dead	1
Blinking on the display unit	Blinking on the display unit	1
No display appears on the display unit	No display appears on the display unit	1
Blinking on the display unit	Totally dead	0
Blinking on the display unit	No display appears on the display unit	0
No display appears on the display unit	Totally dead	0
No display appears on the display unit	Blinking on the display unit	0

d) Identification of problems regarding IC Power

Below is presented in the form of an old case identification table, namely the damage to the Power IC with a new case.

Table 9

Power IC case identification with new case (X)							
	Old Case and New Case	Value of	Weight				
No	K1	Х	Similarity (s)	Parameter (w)			
1	Totally dead (G1)	Totally dead (G1)	1	5			
2	No display appears on the display unit(G5)	Totally dead (G1)	0	5			

From the table above, similarity can be found using the CBR calculation, which is as follows:

You know: S1 = 1, S2 = 0, W1 = 5, W2 = 5

Where:

Code S shows the similarity or similarity and Code W shows the weight of the parameter while column No shows the sequence of case names, from the description, it is obtained:

- (1) S1 = the value in column S number one which has a value of 1 because the G1 symptoms experienced in the old case (K1) were also experienced by case X.
- (2) S2 = the value in column S the second number which has a value of 0 because the G05 symptoms experienced in the old case (K1) have no resemblance to case X
- (3) W1 = parameter weight value in column w number one which has a value of 5 because the G01 symptom is a severe symptom category.
- (4) W2 = the parameter weight value in column w number two which has a value of 5 because the G05 symptom is a severe symptom category.

Then it can be entered into the formula (1). The similarity value between the old case Similarity (K1) and the new case X is 0.5

e) Identification of problems regarding IC Flash Programing

Below is presented in the form of an identification table of old cases, namely damage to the IC Flash Programming with new cases.

Identification Of Ic Flash Programming Cases With New Cases (X)

No	Old Case and New Case		Value of	Weight
	K1	X	Similarity (s)	Parameter (w)
1	Totally dead (G1)	Totally dead (G1)	1	5
2	Blinking on the display unit	Totally dead (G1)	0	1

From the table above, similarity can be found using the CBR calculation, which is as follows:

You know: S1 = 1, S2 = 0, W1 = 5, W2 = 1

Where:

Code S shows the similarity or similarity and Code W shows the weight of the parameter while column No shows the sequence of case names, from the description, it is obtained:

- 1) S1 = the value in column S number one which has a value of 1 because the G01 symptom experienced in the old case (K2) is also experienced by case X.
- 2) S2 = the value in the second number S column which has a value of 0 because the G02 symptoms experienced in the old case (K2) have no resemblance to case X.
- 3) W1 = parameter weight value in column w number one which has a value of 5 because the G01 symptom is a severe symptom category.
- 4) W2 = the parameter weight value in column w number two which has a value of 1 because the G02 symptom is a moderate symptom category.

The similarity value between the old case Similarity (K2) and the new case X is 0.833

f) Test Case Results

From the test results in each case, it can be seen the level of similarity of the tested cases, which is presented in the table 11.

Table 11Results of Test Cases

	11004110 01 1001 04000					
CASE	CODE OF DAMAGE	Symtoms Case	Value Damage	Diagnosis Case	Solution	
1	K1	TOTALLY DEAD NO DISPLAY APPEARS ON THE DISPLAY UNIT	0.5	IC Power	REPAIR (MANUAL SOLDERING, REPLACE PART)	
2	K2	TOTALLY DEAD BLINKING ON THE DISPLAY UNIT	0.833	IC FLASH PROGRAMING	REPAIR (MANUAL SOLDERING, REPLACE PART)	

g) Similarity Value

From the table of test results, it can be seen which case has the lowest similarity value and the highest similarity value[16], from this data, the similarity value is close to the case, namely the K2 case or IC Flash Programming with a similarity level of 0.833 in the table below.

Conclusion From the calculation of all cases that have the highest similarity weight is the IC Flash Programming (K2) case, which is equal to 0.833, So, the IC Flas Programing case solution is recommended to users (because it has the greatest similarity weight value).

4.2. Testing Application

The following is a picture of a web-based application, the user will be asked to select the symptoms experienced by the part[17]. On this page the system will display the results of the symptoms inputted in the diagnostic process, this page displays the results of the similarity value and calculation of the case based reasoning method.

System testing aims to test pre-designed system components and to ensure that every element of the system functions as expected. Blackbox testing has been carried out by 4 people in the maintenance section of the car audio section of PT. Denso Ten Manufacturing Indonesia and 1 application admin, where all functions of the application such as logging in, adding damage types, adding rules, adding symptoms, and symptom reports are functioning and working properly. In the application test shown in Figure 4, 10 cases of damage types and symptoms were tested. The results obtained conformity with 100% accuracy.



Fig. 4. Interface of Application

4. Conclusion

Based on the results of the discussion and testing, it can be concluded that the application can run and be used by users properly according to their needs and the results have 100% accuracy. The nearest neighbor algorithm is able to classify the problem of symptoms and car audio damage while CBR is able to solve problems that have been classified by the nearest neighbor algorithm. CBR is a method that works well in case-based reasoning, where the results of cases that have been analyzed are obtained from cases that have happened before.

References

- [1] A. Khumaidi, "Penerapan Case Based Reasoning dan Algortima Nearest Neighbor untuk Penentuan Lokasi Waralaba," 2016.
- [2] S. Salamun, "Penerapan Algoritma Nearest Neighbor dan CBR pada Expert System Penyimpangan Perilaku Seksual," *J. Online Inform.*, vol. 2, no. 2, p. 63, Jan. 2018, doi: 10.15575/join.v2i2.97.
- [3] A. Adib, D. Asmarajati, H. Sibyan, and N. Hasanah, "Implementasi Metode Case Based Reasoning (CBR) Dengan Algoritma Nearest Neighbor Dalam Mendiagnosa Penyakit Tanaman Jahe," *Device*, vol. 10, no. 2, pp. 51–58, Nov. 2020, doi: 10.32699/device.v10i2.1565.
- [4] F. Zantalis, G. Koulouras, S. Karabetsos, and D. Kandris, "A review of machine learning and IoT in smart transportation," *Futur. Internet*, vol. 11, no. 4, p. 94, 2019.
- [5] M. Cerrada *et al.*, "A review on data-driven fault severity assessment in rolling bearings," *Mech. Syst. Signal Process.*, vol. 99, pp. 169–196, 2018.
- [6] A. Aamodt and E. Plaza, "Case-Based Reasoning: Foundational Issues, Methodological Variations, and System Approaches," *AI Commun.*, vol. 7, no. 1, pp. 39–59, 1994.
- [7] M. A. Mohammed *et al.*, "Genetic case-based reasoning for improved mobile phone faults diagnosis," *Comput. Electr. Eng.*, vol. 71, pp. 212–222, 2018.
- [8] Z. Zhai, J. Fernán Martínez, N. Lucas Martínez, and V. Hernández Díaz, "Applying case-based reasoning and a learning-based adaptation strategy to irrigation scheduling in grape farming," *Comput. Electron. Agric.*, vol. 178, p. 105741, Nov. 2020, doi: 10.1016/j.compag.2020.105741.
- [9] N. Hidayah, "Sistem Pakar Menentukan Kerusakan Televisi Dengan Metode Case Based Reasoning," J. STMIK Budi Darma, 2015.
- [10] M. Han and X. Wang, "BOF Oxygen Control by Mixed Case Retrieve and Reuse CBR," IFAC Proc. Vol., vol. 44, no. 1, pp. 3575–3580, Jan. 2011, doi: 10.3182/20110828-6-IT-1002.01832.
- [11] J. H. Park and J. H. Park, "Blockchain security in cloud computing: Use cases, challenges, and solutions," *Symmetry (Basel).*, vol. 9, no. 8, p. 164, 2017.
- [12] P. Pořízka, J. Klus, E. Képeš, D. Prochazka, D. W. Hahn, and J. Kaiser, "On the utilization of principal component analysis in laser-induced breakdown spectroscopy data analysis, a review," *Spectrochim. Acta Part B At. Spectrosc.*, vol. 148, pp. 65–82, 2018.
- [13] H. Li, J. Sun, and B.-L. Sun, "Financial distress prediction based on OR-CBR in the principle of k-nearest neighbors," *Expert Syst. Appl.*, vol. 36, no. 1, pp. 643–659, Jan. 2009, doi: 10.1016/j.eswa.2007.09.038.
- [14] Z. Ge, Z. Song, S. X. Ding, and B. Huang, "Data mining and analytics in the process industry: The role of machine learning," *Ieee Access*, vol. 5, pp. 20590–20616, 2017.
- [15] S. Zhang, D. Cheng, Z. Deng, M. Zong, and X. Deng, "A novel kNN algorithm with data-driven k parameter computation," *Pattern Recognit. Lett.*, vol. 109, pp. 44–54, 2018.
- [16] S. Huang, M. Huang, and Y. Lyu, "A novel approach for sand liquefaction prediction via local mean-based pseudo nearest neighbor algorithm and its engineering application," *Adv. Eng. Informatics*, vol. 41, p. 100918, Aug. 2019, doi: 10.1016/j.aei.2019.04.008.
- [17] M. Shen, B. Ma, L. Zhu, R. Mijumbi, X. Du, and J. Hu, "Cloud-based approximate constrained shortest distance queries over encrypted graphs with privacy protection," *IEEE Trans. Inf. Forensics Secur.*, vol. 13, no. 4, pp. 940–953, 2017.
- [18] L. Li, H. Zhang, H. Peng, and Y. Yang, "Nearest neighbors based density peaks approach to intrusion detection," *Chaos, Solitons & Fractals*, vol. 110, pp. 33–40, May 2018, doi: 10.1016/j.chaos.2018.03.010.
- [19] N. Hikmah, N. L. Chusna, and A. Khumaidi, "Development of Slum District Application in The City of Bekasi Based on Web," *J. Mantik*, vol. 4, no. 3, pp. 1803–1807, 2020.
- [20] Z. Lai and A. H. Varma, "Noncompact and slender circular CFT members: Experimental database, analysis, and design," *J. Constr. Steel Res.*, vol. 106, pp. 220–233, Mar. 2015, doi: 10.1016/j.jcsr.2014.11.005.
- [21] J. L. Castro, M. Navarro, J. M. Sánchez, and J. M. Zurita, "Loss and gain functions for CBR retrieval," Inf. Sci.

- (Ny)., vol. 179, no. 11, pp. 1738–1750, May 2009, doi: 10.1016/j.ins.2009.01.017.
- [22] M. A. Masmoudi, M. Hosny, E. Demir, K. N. Genikomsakis, and N. Cheikhrouhou, "The dial-a-ride problem with electric vehicles and battery swapping stations," *Transp. Res. Part E Logist. Transp. Rev.*, vol. 118, pp. 392–420, Oct. 2018, doi: 10.1016/j.tre.2018.08.005.
- [23] R. Schweitzer-Stenner and S. E. Toal, "Anticooperative Nearest-Neighbor Interactions between Residues in Unfolded Peptides and Proteins," *Biophys. J.*, vol. 114, no. 5, pp. 1046–1057, Mar. 2018, doi: 10.1016/j.bpj.2018.01.022.
- [24] X. Jiang *et al.*, "A survey of real-time approximate nearest neighbor query over streaming data for fog computing," *J. Parallel Distrib. Comput.*, vol. 116, pp. 50–62, Jun. 2018, doi: 10.1016/j.jpdc.2018.01.005.
- [25] A. Cabana, C. Charrier, and A. Louis, "Mono and multi-modal biometric systems assessment by a common black box testing framework," *Futur. Gener. Comput. Syst.*, vol. 101, pp. 293–303, Dec. 2019, doi: 10.1016/j.future.2019.04.053.